

Will a Bidet Seat Fit My Toilet?

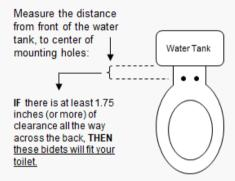
Instructions: Locate the Bidet Seat Model, and go down that side of the fitting chart.

For these Bidet Seats:

- Bio Bidet 2000 / 1700 / 1000 / 800 / 600 / A8 / A7
- Kohler Novita BH 90, BH 93
- TOTO S550e / S500e / K300 / C200
- USPA 6800

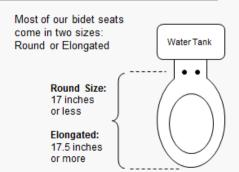


Measuring the Rear



Note: If there is less than 1.75 inches, then please choose a bidet from the right hand side of this fitting chart.

Measuring the Front - Round or Elongated Bowl



For these Bidet Seats:

- Blooming NB-R1063
- Brondell Swash 1400 / 1200 / 1000 / SE600
- Kohler Novita BN 330



Measuring the Rear is Not Necessary

The bidet seats above are designed to fit 98% of toilets. Go ahead and order – there's a 98% chance it will fit your toilet.

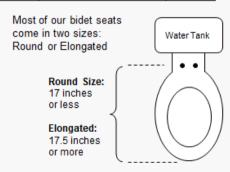
Toilets With Known Fitting Issues:

- Kohler San Raphael K-3466, K-3467*
- Kohler Rialto K-3386*
- Porcher Veneto 9712X

If there is a fitting issue with your toilet, please call us. We'll add it to this list, and help you resolve.

*Note: Only Blooming NB-R1063 will fit Kohler San Raphael and Kohler Rialto

Measuring the Front - Round or Elongated Bowl



Watch How to Install a Bidet Video